









@AmericanChemicalSociety

@AmerChemSociety



https://www.linkedin.com/company/american-chemical-society

Contact ACS Webinars ® at acswebinars@acs.org

Check out the Archive! An ACS member exclusive benefit



Hundreds of presentations from the best and brightest minds that chemistry has to offer are available to you on-demand. The Archive is divided into 6 different sections to help you more easily find what you are searching.

Professional Development

▶ View the Collection

Learn how to write better abstracts, deliver more engaging presentations, and network to your next dream job. Brush up on your soft skills and set a new career path by mastering what can not be taught in the lab.

Technology & Innovation

▶ View the Collection

From renewable fuels to creating the materials for the technology of tomorrow, chemistry plays a pivotal role in advancing our world. Meet the chemists that are building a better world and see how their science is making it happen.

Drug Design and Delivery

▶ View the Collection

The Drug Design Delivery Series has built a collection of the top minds in the field to explain the mechanics of drug discovery. Discover the latest research, receive an overview on different fields of study, and gain insight on how to possibily overcome your own med chem roadblocks.

Culinary Chemistry

▶ View the Collection

Why does food taste better when it is grilled or what molecular compounds make a great wine? Discover the delectable science of your favorite food and drink and don't forget to come back for a second helping.

Popular Chemistry

► View the Collection

Feeling burdened by all that molecular weight? Listen to experts expound on the amazing side of current hot science topics. Discover the chemistry of rockets, how viruses have affected human history, or the molecular breakdown of a hangover. **Business & Entrepreneurship**

▶ View the Collection

How do ideas make it from the lab to the real world? Discover the ins and outs of the chemical industry whether you are looking to start a business or desire a priceless industry-wide perspective.

https://www.acs.org/content/acs/en/acs-webinars/videos.html



Learn from the best and brightest minds in chemistry! Hundreds of webinars on diverse topics presented by experts in the chemical sciences and enterprise.

Edited Recordings are an exclusive ACS member benefit and are made available to registrants via an email invitation once the recording has been edited and posted.

Live Broadcasts of ACS Webinars[®] continue to be available to the general public on Tuesdays, Wednesdays, and Thursdays from 2-3pm ET!

A **collection of the best recordings** from the ACS Webinars Archive will be broadcast on Mondays and Fridays from 2-3pm ET!

www.acs.org/acswebinars

2020 GC&E Virtual Conference





REGISTER FOR FREE!

On June 15-19, from 11am-5:30pm EDT attendees will view and engage with:

- Daily keynote speakers
- 40+ technical sessions
- 80+ posters
- Networking breaks and #gcande happy hour
- Green Expo
- GC&E Fridays: Live technical sessions on Fridays leading up to the conference week

https://www.gcande.org/register

9







acsoncampus.acs.org/resources











Free ACS Webinars Every Weekday!

Upcoming Broadcasts



Thursday, June 11, 2020 at 2-3pm ET Speakers: John Wasylyk, Bristol-Myers Squibb / Bob Wethman, Bristol-Myers

Moderator: Joseph Fortunak, Howard University

Register for Free!

What You Will Learn

- Why off-line and in-line spectroscopy techniques decrease exposure and generation of hazardous waste
- How to shorten analysis time and enhance productivity
- How in-line analysis techniques greatly increase process knowledge

Co-produced with: ACS Green Chemistry Insitute



Monday, June 15, 2020 at 2-3pm ET

Speakers: Marcy Towns, Purdue University / Justin Carmel, Florida International University / Edgar Arriaga, University of Minnesota Moderator: Celia Arnaud, C&EN

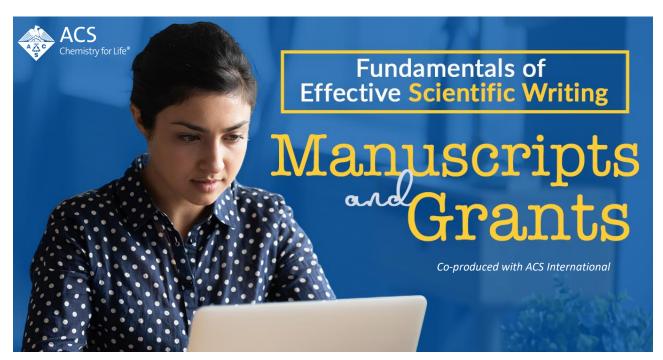
Register for Free

What You Will Learn

- Essential skills and knowledge that students develop in (and only in laboratory courses
- Strategies for building laboratory curricula that develop essential knowledge and skills
- Approaches for determining what students are gaining from laboratory experiences

Co-produced with: ACS Education and Chemical & Engineering News

www.acs.org/acswebinars



THIS ACS WEBINAR WILL BEGIN SHORTLY...





Fundamentals of Effective Scientific Writing: Manuscripts and Grants



Secretary, DST, Govt. of India Editor, ACS Applied Materials and Interfaces



IISc Bangalore Editor, ACS Energy Letters



Presentation slides are available now! Edited recordings are an exclusive ACS member benefit. www.acs.org/acswebinars

This ACS Webinar is co-produced with the ACS International and C&EN Jobs.

Fundamentals of Effective Scientific Writing: Manuscripts and Grants



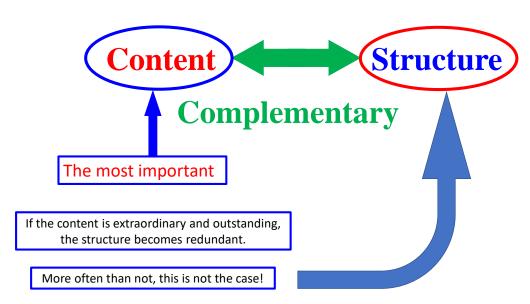


D. D. Sarma, Solid State and Structural Chemistry Unit, Indian Institute of Science, Bengaluru, INDIA



Email: sarma@iisc.ac.in and sarma.dd@gmail.com Homepage: http://sscu.iisc.ac.in/people/DDSarma/

Group Facebook: https://www.facebook.com/pages/D-D-Sarmas-Group/567099976731144





Just a few words on the content

You must be convinced of its importance.

(Subjective)

If you are not, why tell it at all! Why should anyone care to know about it. Why should it be published or funded.

In order to be important, it has to be:

nontrivial and new.

New but trivial → Not important Nontrivial but old → Need not be told again

Let me give some examples:

 $A_{0.1}B_{0.9}$ and $A_{0.2}B_{0.8}$ known X-Y core-shell NC exists

Should I investigate a new compound A_{0.15}B_{0.85}? Should I study X-Z core-shell NC?

Let us ask these questions to ourselves at this point!



Audience Challenge Question

ANSWER THE QUESTION ON BLUE SCREEN IN ONE MOMENT

Should I...

- A) Investigate a new compound A_{0.15}B_{0.85}
- B) Study X-Z core-shell NC
- C) Both A and B
- D) None of the above
- E) Maybe



^{*} If your answer differs greatly from the choices above tell us in the chat!

It really depends!

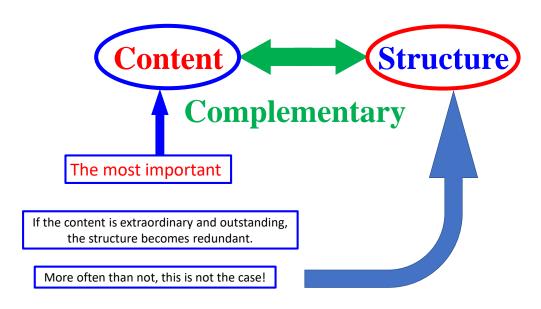
- If I do not expect anything unusual, I definitely should NOT study either.
- If A_{0.1}B_{0.9} and A_{0.2}B_{0.8} have fundamentally different properties (structural, magnetic, electronic ...), investigating intermediate composition is definitely worthwhile, if not already known.

Recall the example of high temperature cuprate superconductivity and many other such examples.

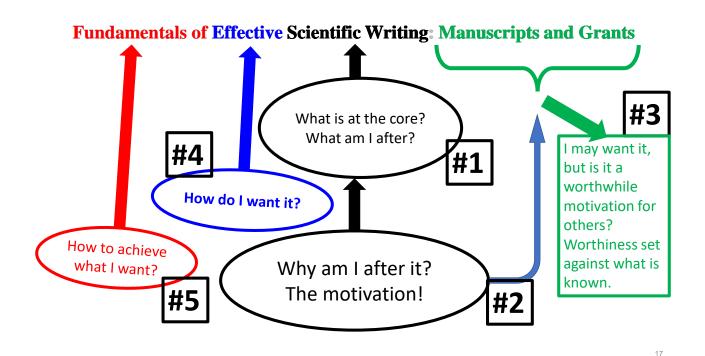
 In the case of X-Y/X-Z core-shell structures, it depends on structural match/mismatch of lattice parameters, tensile/compressive strength, optimisation of optical properties with overlayer thickness,

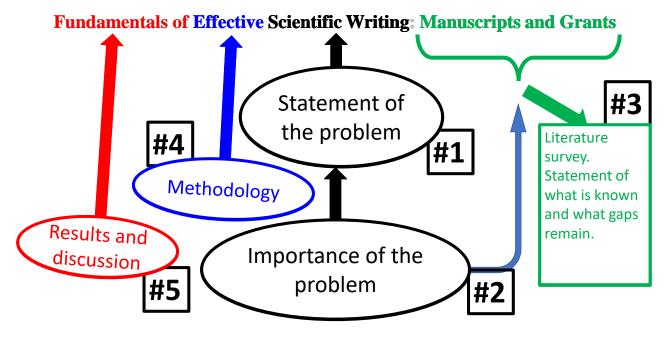
So, the bottom line is: Is there a thought of your own behind what you wish to tackle as a research problem!

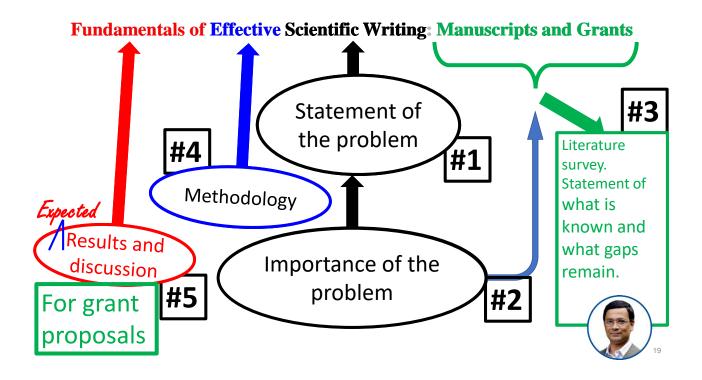












A few tips on the Results and Discussion:

As the name suggests, we have a collection of results, we wish to present them to the reader and discuss these.

How to present individual results

What is the best way?

Results are best presented in the form of a figure, wherever possible.

Some points to keep in mind while making figures:

Choose the right $\phi o \nu \tau$ and $\mbox{\tiny size.}$



A few tips on the Results and Discussion:

As the name suggests, we have a collection of results, we wish to present them to the reader and discuss these.

How to present individual results

What is the best way?

Results are best presented in the form of a figure, wherever possible.

Some points to keep in mind while making figures:

Choose the right font and size. Combine symbols with colours and line types. (In a B&W print, only symbols and line types will save your figure!)

Do not overcrowd a figure; make multiple figures rather than stuffing a figure!

2

A few tips on the Results and Discussion (continued):

Develop the discussion on the figure to walk the reader through

Meaning?

State what the figure shows.

Then describe what the reader is supposed to see there.

Then discuss the relevance and importance of these observations to the central theme.



A few tips on the Results and Discussion (continued):

• Make sure that you have not stuffed in irrelevant information

How do I judge?

Just count the number of sentences you have written on a figure beyond its description. Too few! Redundant figure?

The story must unfold logically

How do I know?

If you ever need to discuss Fig. N after Fig. M, where N < M (e.g. Fig. 3 being discussed, even in brief, after discussing Fig. 4 or 5), the manuscript is possibly not arranged optimally.

A few tips on the Results and Discussion (continued):

Arrange results to build up a tempo, an increasing level of excitement

How do I do it?

Best achieved by arranging experiments/results/figures that feed into proving the central theme with increasing emphasis and precision, eliminating all doubts from the reader's mind.



Thumb rules:

Manuscript & Grant proposal

Focus on a single strong message in a manuscript or a proposal.

Count how many distinct messages you are trying to present.

Are different messages inter-related? Make the interconnection evident and arrange these messages to build up towards the central theme.

Grant proposal

Do not make it appear like a shopping list. What you ask for should be critically derived from the work proposed to be carried out.

Why should it be funded?



- 1. If there are prior reports | It is no longer novel!
- 2. If there is no prior report How do we know it is feasible!

Raise these questions to yourself and find convincing responses prior to you start writing a grant proposal and once again, before you meet the Project Advisory Committee to defend your proposal.

Let me share my approach as an Editor of Energy



The thing that we look for is the content (Does it have a spark, an original thought, an unexpected result)

When we have a good feeling for the content, we even help the authors to improve the presentation.

As authors, we all are convinced of the content of our manuscript, but that is not enough. If I cannot explain my ideas to Editors and reviewers, the fault is likely to be in my ability to explain and not in readers' ability to understand.

We try to gauge the content from the cover letter, title, abstract, parts of the introduction, conclusion and figures. So, the importance of these parts in getting past the editor and into the review stage.

Some Tips:

Title: Crisp and specific (Should provide a clear idea of the content)

Abstract: Using the minimum text, provide the context and motivation of the work. Follow this, with references to specific samples and experimental/theoretical techniques, to clearly state the most important findings or contributions of the work along with their implications.

Figures: Self-contained and self-explanatory. Use the caption to briefly tell what the figure shows and implies.

So far, I have told you the "Do's". Now let me tell you the "Don'ts":

- We have zero-tolerance for any form of plagiarism, data manipulation or misrepresentation and any other violation of ethical guidelines that all authors must familiarise themselves with before submitting any manuscript.
- We are **super-allergic** to any apparently **deliberate avoidance of relevant citations** to give credence to the claim to novelty of the work.
- We are allergic to any attempt at unnecessary self-citations.
- We are also **allergic** to the use of **unqualified superlative adjectives**: "very important", "novel", "excellent", "outstanding", (Do not try to impress. Clarity of thought and presentation is more important).
- We are also allergic to routine work and suggest avoiding words like "Detailed", "exhaustive",

Before I end, a suggestion to my young colleagues in the audience:

All writing consists of three components -

- content,
- · logical arrangement, and
- aesthetics.

It will be a good exercise for you to categorise all the tips in my slides in terms of these being suggestions to improve the content, logical arrangement, and/or aesthetics.

THANK YOU!

Audience Challenge Question-

ANSWER THE QUESTION ON BLUE SCREEN IN ONE MOMENT

For those of you that would like to get your research published, what stage are you currently in?


- I am ready to submit now
- I am searching for a journal
- I am writing a manuscript
- · I am doing research
- Not applicable



* If your answer differs greatly from the choices above tell us in the chat!

Effective Scientific Writing II: Manuscripts and Grants The Best Practices











Ashutosh Sharma, Department of Science & Technology, New Delhi & Indian Institute of Technology, Kanpur

Email: ashutos@iitk.ac.in

Homepage: http://home.iitk.ac.in/~ashutos/

Grants and Papers:

The Pareto Principle: 80/20 rule, the law of the vital few states that roughly 80% of the effects come from 20% of the causes!



While Writing: Be Excited, Don't Procrastinate, Probe and Think (like a referee & reader), Devote Time, Have Patience, Revise, Revise......

- ✓ Not a Lab Report! Not (too) Incremental! Solution to a Problem!
- ✓ Focus (motivation), Novelty, Non-obvious (Prior Art Gaps), New Insights, Useful, Superior......
- ✓ **5M**: Mechanics, Materials, Methods, Machine (Device), Manufacturing (Design); & MAN!



From Contents to Structure: Storytelling

- ☐ Determine the right journal, see instructions for authors!
- ☐ Create a Skelton & logical flow map of Information
- ☐ Fill in Figures, Tables and Major Points/Focus which repeat
- ☐ Next, Materials & Methods, Results & Discussion, Conclusions
- ☐ Now, Introduction & References, Abstract and Title + Keywords!



With Quality & Impact!

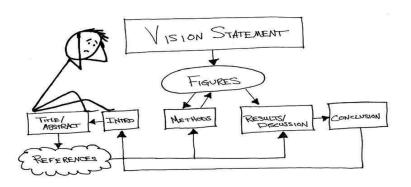


Some Parting Shots!

- > Title & Abstract (not Real!!)
- Introduction & References are NOT random!
- Justify to Editor (Justify to yourself!)
- All papers are incomplete! Don't judge others harshly!!
- No cut-paste job! No Recycled of Figures!!
- ➤ Harmonize different sections written by different coauthors
- Selective Citations! Referee Suggestions!!!



Live Long and Publish, Good Stuff even Great Stuff...









Fundamentals of Effective Scientific Writing: Manuscripts and Grants







Presentation slides are available now! Edited recordings are an exclusive ACS member benefit.

www.acs.org/acswebinars

This ACS Webinar is co-produced with the ACS International and C&EN Jobs.



Learn from the best and brightest minds in chemistry! Hundreds of webinars on diverse topics presented by experts in the chemical sciences and enterprise.

Edited Recordings are an exclusive ACS member benefit and are made available to registrants via an email invitation once the recording has been edited and posted.

Live Broadcasts of ACS Webinars® continue to be available to the general public on Tuesdays, Wednesdays, and Thursdays from 2-3pm ET!

A **collection of the best recordings** from the ACS Webinars Archive will be broadcast on Mondays and Fridays from 2-3pm ET!

www.acs.org/acswebinars

37





ACS Webinars®does not endorse any products or services. The views expressed in this presentation are those of the presenter and do not necessarily reflect the views or policies of the American Chemical Society.



Free ACS Webinars Every Weekday!

Upcoming Broadcasts





Thursday, June 11, 2020 at 2-3pm ET

Speakers: John Wasylyk, Bristol-Myers Squibb / Bob Wethman, Bristol-Myers Squibb

Moderator: Joseph Fortunak, Howard University

Register for Free!

What You Will Learn

- Why off-line and in-line spectroscopy techniques decrease exposure and generation of hazardous waste
- How to shorten analysis time and enhance productivity
- How in-line analysis techniques greatly increase process knowledge

Co-produced with: ACS Green Chemistry Insitute



Monday, June 15, 2020 at 2-3pm ET Speakers: Marcy Towns, Purdue University / Justin Carmel, Florida International University / Edgar Arriaga, University of Minnesota Moderator: Celia Arnaud, C&EN

Register for Free!

What You Will Learn

- Essential skills and knowledge that students develop in (and only in) laboratory courses
- Strategies for building laboratory curricula that develop essential knowledge and skills
- Approaches for determining what students are gaining from laboratory experiences

Co-produced with: ACS Education and Chemical & Engineering News

www.acs.org/acswebinars